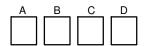
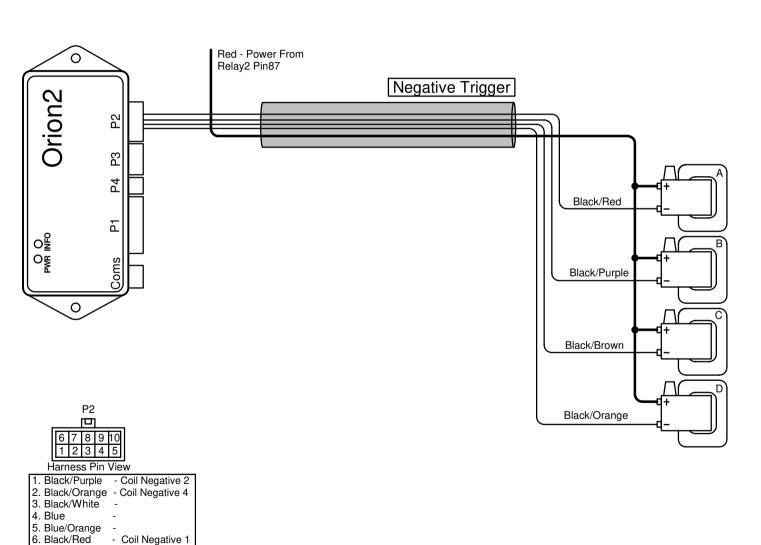
4Cyl COP Basic Coils

<u>Last Changed:</u> 29/04/2024 <u>Preferred Harness:</u> E41 <u>Other Harnesses:</u> E31,E40

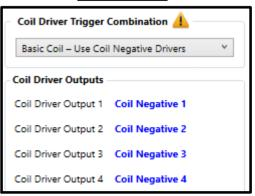


Write your firing order from left to right in the blocks above marked with an alphabetical letter. Then write the corresponding number on the corresponding coil with the same alphabetical letter in the drawing below. Now connect your coil number to the corresponding colour wire.

Note: The order of the coils will differ on their placing on the engine, as long as it is connected to the same colour wire as this illustration.



Software Settings



Connector Pinouts

8. Black/Yellow -9. Green -

10. Blue/White -

7. Black/Brown - Coil Negative 3