## Callisto 8Cyl 4x Injector Drivers High Imp

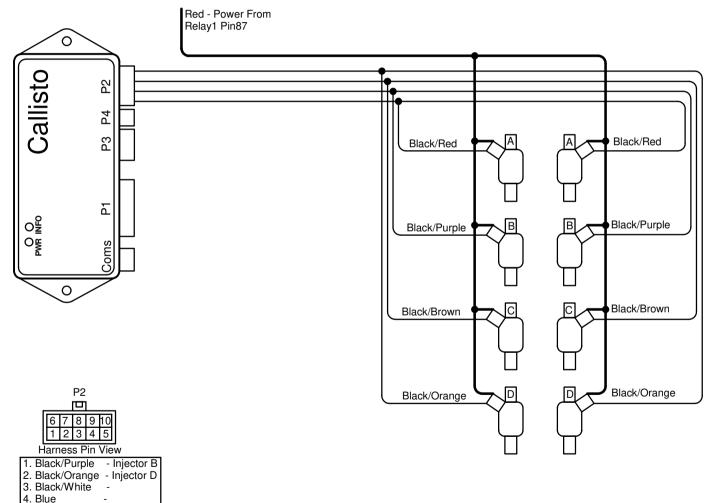
<u>Last Changed:</u> 05/07/2025 Harness: E62-P2

5. Blue/Orange

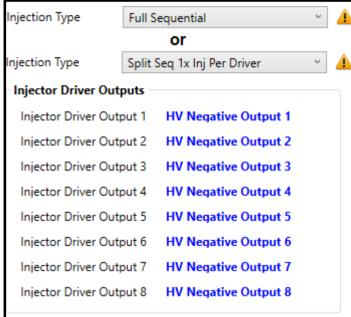
8. Black/Yellow 9. Green 10. Blue/White 
Connector Pinouts

6. Black/Red - Injector A 7. Black/Brown - Injector C

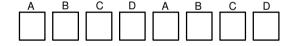
## Note! This drawing is used with Smart Coil Setup



## Software Settings



**Note!**: The software shows 8 drivers but only 4 drivers may be installed. Then connect 2 Injectors per ECU Driver



Write your firing order from left to right in the blocks above marked with an alphabetical letter. Then write the corresponding number on the corresponding injector with the same alphabetical letter in the drawing below. Now connect your injector number to the corresponding colour wire.

**Note:** The order of the injectors will differ on their placing on the engine, as long as it is connected to the same colour wire as this illustration. Two injectors in four pairs will have the same colour wire because they are pulsed together. Connect them as such.